Amîcash

HOW TO MAKE A WITHDRAWAL FROM AN AGENT

Amica

Agency Withdrawal

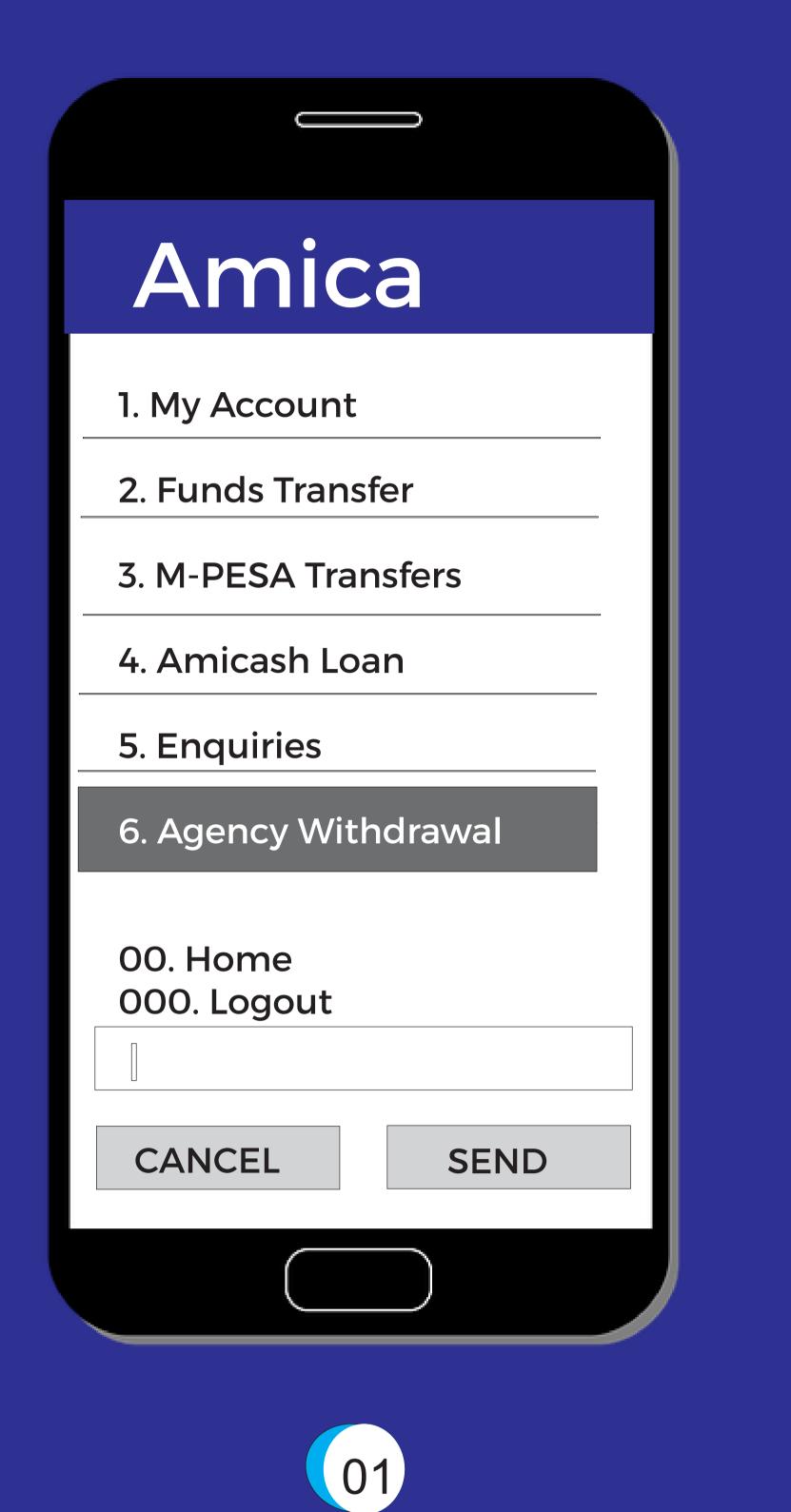
1. Agent Withdrawal

Amica

00. Home

CANCEL

000. Logout



• Dial *298# • Enter your PIN • On the menu select

Select option 1 which shows you Agent Withdrawal.

02

SEND

Enter Agent Number.

03

SEND

Please enter Agent Number

Amica

Amica

00. Home

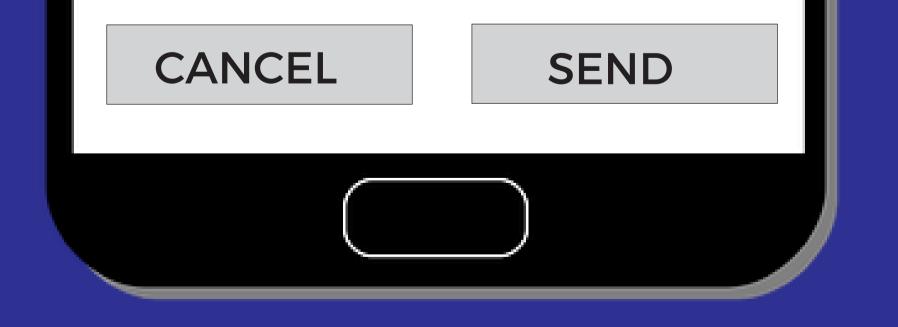
CANCEL

000. Logout

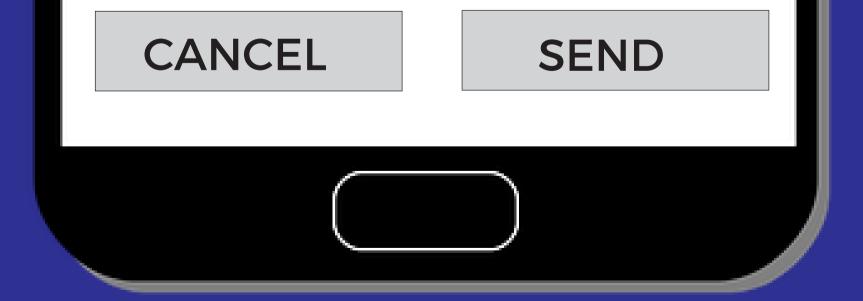
option 6.


Amica Amica Amica Confirm request: Cash Withdrawal of amount .: Agent No: Ksh17500 succesful to account Amount 1. Confirm Cash Withdrawal from Agent 2. Cancel 00. Home 000. Logout 00. Home 000. Logout SEND CANCEL

Amica Amica Please enter Amount 00. Home 000. Logout



04





06

After confirmation, the amount is debited from account and a notification sms is sent to both customer and agent.



Plan Smarter. Live Better.

Enter Amount.

Confirm the Agent Number and Amount you wish to withdraw.

05